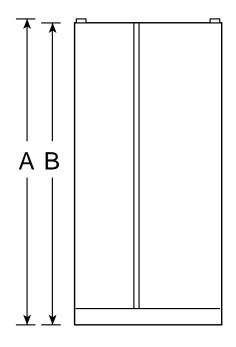
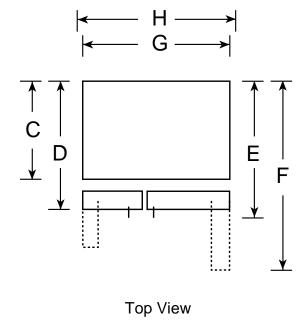


MSX25GRBAA—Side-by-Side Refrigerator





Overall Dimensions	Height with hinge (in.) A	69-3/4
	Height without hinge (in.) B	68-3/4
	Depth without Doors (in.) C	28
	Depth with Doors (in.) D	30-1/2
	Depth plus Handle with Doors Closed (in.) E	32-1/2
	Depth with Doors open 90° (in.) F	50-5/16
	Width with Doors Closed (in.) G	35-3/4
	Width with Doors open 90° (in.) H	36-1/4
Air Clearances	Each side (in.)	3/4⁺
	Top (in.)	1
	Back (in.)	1

[†]If installed against a wall, allow clearance of 11-1/4 on freezer side to remove ice bin. Clearance required to remove fresh food full size pan without disassembling is 14".

Front View

For answers to your Monogram, GE Profile Performance Series, GE Profile, and GE appliance questions, call GE Answer Center service, 800.626.2000.






Total volume and shelf area are calculated by the Association of Home Appliance Manufacturers' standards.

RCA

MSX25GRBAA—Side-by-Side Refrigerator



Features and Benefits

- 25.2 cu. ft. Capacity (Fresh Food 15.92 cu. ft. / Freezer 9.32 cu. ft.)
- OneTouch! Dispenser Delivers Chilled Water, Cubes and Crushed Ice
- Adjustable Humidity Vegetable/Fruit Crispers
- Adjustable Temperature Meat Pan
- 3 Adjustable Glass Fresh Food Cabinet Shelves
- Gallon Door Bins
- Dairy Compartment
- Utility Bin
- 3 Adjustable Wire Everwhite Freezer Shelves
- Sliding Freezer Storage Bin
- 5 Freezer Door Shelves
- Color-Matched Door Handles
- MSX25GRBWW-White on white
- MSX25GRBAA—Almond on almond